
IDS-409-SFP Managed Industrial Ethernet Switch

(2)

perle.com/products/switches/ids-409-sfp-industrial-managed-gigabit-switch.shtml

9 port Compact DIN Rail Switch

- 10/100/1000Base-T (RJ45) ports for Gigabit and Fast Ethernet devices
- 100/1000Base-X SFP fiber ports (empty)
- IP Manageability, VLAN and resiliency management
- Digital inputs for generation of alerts
- Compact, corrosion resistant case attaches to a standard DIN Rail
- Redundant dual power input 12/24/48 VDC, 24 VAC
- Out-of-band management via RJ45 or USB serial ports
- Programmable Controller safety and Hazardous Location Certification
- -40 to 75C industrial operating temperature (XT Models)



The IDS-409-SFP is a 9 port Managed Ethernet Switch that can operate in industrial environments providing advanced performance and enabling real-time deterministic network operation. Choose any combination of 10/100/1000-Base-T Ethernet copper ports and 100/1000Base-X SFP fiber ports to meet the needs of your environment.

- 8 copper, 1 SFP fiber
- 7 copper, 2 SFP fiber
- 6 copper, 3 SFP fiber
- 4 copper, 5 SFP fiber

The SFP slots allow for flexible network configurations using SFP transceivers supplied by Perle, Cisco or other manufacturers of MSA compliant SFPs. In addition, they make **utilizing fiber is easy** in environments where **high levels of electromagnetic interference (EMI)** is a common phenomenon, like industrial plants. This interference can cause data corruption over copper-based Ethernet links. However, data transmitted over fiber optic cable is completely immune to this type of noise ensuring optimal data transmission across the plant floor.

Perle Industrial-grade Ethernet Switches are designed to stand up to extreme temperatures, surges, vibrations, and shocks found in industrial automation, government, military, oil and gas, mining and outdoor applications.

Perle's **Fast Setup feature** provides simple **Plug and Play** installation to get your Ethernet devices networked immediately. The familiar **Command Line Interface (CLI),** via in-band Telnet or the out-band serial console port, will be appreciated by **CCNA** (Cisco Certified Network Associate) and **CCNP** (Cisco Certified Network Professional) trained engineers.

P-Ring, management VLAN, QoS, RMON, N:1 port mirroring and local alert log, are only a few of the comprehensive management functions supported in the IDS-409. In addition, the switch can be managed with an IPv6 address.

The IDS-409-SFP, which comes in a variety of models, are **rugged fan-less switches** that are hardened to provide superior reliability **in -10 to 60°C**, **or** harsh extended operating temperatures **from -40 to 75°C**. **Every component**

on every industrial (XT) model has been **designed and tested** to handle operating temperatures between -40 and 75C.

All Perle Industrial Ethernet Switches only use **high-end components** from the **leading chip manufacturers** to ensure the highest level of **durability and reliability**. In addition, all units have a corrosion resistance aluminum case and dual redundant power input with reverse polarity and overload protection.

Perle has been **designing industrial hardware** for **over 35 years** and have used this expertise to design the **toughest Ethernet switches on the market** that will keep your system running for years to come.

IDS-409-SFP Industrial Managed DIN Rail Switch Features

Zero-touch discovery using Dynamic Host Control Protocol (DHCP), Perle's "Fast Setup" Simple deployment for first time installation, provides simple deployment in Ethernet environments Resiliency STP and RSTP protocols for fast recovery. Perle's P-Ring protocol for fast convergence in ring topologies Manageability Web Device Manager, Telnet, SNMP and Perle's PerleView NMS for centralized management • In-band management via RJ45 or USB serial ports Use an IPv4 or IPv6 address Removable MicroSD flash for configuration files and firmware backup and restoration Rugged design for Corrosion resistant case harsh environments Programmable Controller Safety certified · Certified for hazardous locations Extended industrial temperature models Reliable operation Fan-less, no moving parts Dual power input. Connect to separate power sources for redundancy. Reverse polarity protection Overload current protection · Handles vibration and shock conditions found in industrial environments Real-time Ethernet Fast wire-speed, store and forward switching performance Auto-sensing for speed and duplex

Auto-mdi/mdix-crossover works with straight and crossover cables

Performance Features

Port Auto- sensing	Auto-sensing of port speed and auto-negotiation of duplex on all switch ports for optimizing bandwidth				
Auto MDI/MDIX	Medium-dependent interface crossover (Auto-MDIX) capability on 10/100 and 10/100/1000 mbps interfaces that enables the interface to automatically detect the required cable type (straight thru or crossover) and to configure the connection appropriately				
802.3x flow control	IEEE 802.3x flow control on all ports. (The switch does not initiate pause frames)				
Storm Control	Storm control prevents traffic on a LAN from being disrupted by a broadcast, multicast, or unicast storm on one of the physical interfaces. A LAN storm occurs when packets flood the LAN, creating excessive traffic and degrading network performance. Storm Control enables limits to be placed on broadcast, multicast and unicast traffic				
Static MAC Addressing	This feature enables the manual configuration of the MAC addresses on a per port basis. Flooding is prevented by retaining MAC entries across a reboot of the switch.				
Port Blocking	Port Blocking provides the ability to block the flooding of unknown layer 2 unicast and multicast traffic on an Interface				
IPV4 IGMP Snooping	Internet Group Management Protocol (IGMP) constrains the flooding of multicast traffic by dynamically configuring Layer 2 interfaces so that multicast traffic is forwarded to only those interfaces associated with IP multicast devices.				
	IGMPv1, v2, v3, IGMP snooping querier mode, IGMP report suppression, topology change notification and robustness variable features are supported				
Port Quick Disconnect	In some network environments, it is desirable to move an Ethernet from one switch port to another and have the device come on-line quickly. The Port Quick Disconnect feature if enabled, provides an immediate age-out of the MAC addresses learned on the port when the port status changes from a link-up to a link-down state				
	Manageability Features				
Web Device Manager	The Perle Web Device Manager is an embedded Web based application that provides an easy to use browser interface for managing the switch. Unlike competitive products, Java applet technology is not required or used				
Command Line Interface (CLI)	A familiar text-based Command Line Interface that is based on accepted industry standard syntax and structure. Ideal for CCNA and CCNP trained engineers, this interface is available via in-band Telnet or the out-band serial console port				
SNMP	Manage the switch with an SNMP compatible management station that is running platforms such as HP Openview or Perle's PerleVIEW NMS. SNMP V1 and V2C				
PerleVIEW	PerleVIEW is Perle's SNMP-based network management system that provides a view of the network with a large scale of Perle networking devices.				

Congestion Avoidance	Weighted Fair Queuing or Strict Queuing			
Classification	IP ToS/DSCP and IEEE 802.1p CoS			
	Quality of Service (QoS) and Class of Service (CoS) Features			
VLAN Interfaces	Perle switches provide the ability to configure management VLAN interfaces. This enables network administrators to access the switch's management interface from separate VLAN networks			
VLAN Range	Up to 256 VLANS across a VLAN ID range of 1 to 4000			
	VLAN Features			
Link Standby	A link recovery feature using a primary and backup link. Provides a simple alternative to spanning tree protocols for link redundancy			
P-Ring	Perle's Ring Protocol provides resilient operation of a network made up of managed switches in a ring topology. The implementation prevents a switch loop scenario and also enables communication within the ring if a failure occurs somewhere in the ring.			
Rapid Spanning Tree Protocol (RSTP)	Interoperable with STP, RSTP (IEEE 802.1w) takes advantage of point-to-point wiring and provides rapid convergence of the spanning tree. Reconfiguration of the spanning tree can occur in less than 1 second			
Spanning Tree Protocol (STP)	IEEE 802.1D now incorporated in IEEE 802.1Q-2014, STP prevents bridge loops and the broadcast radiation that results from them.			
	Availability and Redundancy Features			
File Download	Firmware can be transferred via TFTP, HTTP or via insertion of a microSD card. Text-based files that can be created or edited by common text editors.			
LLDP	LLDP-Link Layer Discovery Protocol as per IEEE 802.1AB is a neighbor discovery protocol that is used for network devices to advertise information about themselves to other devices on the network. This protocol runs over the data-link layer, which allows two systems running different network layer protocols to learn about each other (via TLVs – Type-Length-Value)			
DHCP Option 82 Insertion	Normally used in metro or large enterprise deployments DHCP Option 82 insertion is used to provide additional information on "physical attachment" of the client. As per RFC 3046, option 82 enables additional pre-defined information to be inserted into the DHCP request packet (for DHCP Servers that support this option)			
DHCP Relay	DHCP Relay is used for forwarding requests from DHCP clients when they are not on the same physical subnet. As a DHCP relay agent the switch operates as a Layer 3 device that forwards DHCP packets between clients and servers.			
DHCP Client Auto- Configuration	Automates configuration of switch information such as IP address, default gateway, hostname and Domain Name System (DNS) as well as TFTP server names. Firmware and configuration file locations are provided through options 54, 66, 67, 125 and 150			

Egress
Queues and
scheduling

- 4 traffic class queues per port
- output queue mapping
- DSCP to output queue mapping

	Monitoring Features				
Port Mirroring	N:1 Port Mirroring is a method of monitoring network traffic. With port mirroring enabled, the switch sends a copy of one or more ports to a predefined destination port. Selection of Trar Receive frames or both can be made				
RMON	RMON statistics provided for statistics, history, alarms and events for network monitoring and traffic analysis				
Syslog	Facility for logging systems messages to an external SYSLOG server				
Alert Log	Facility for logging systems messages locally				
Traceroute	Layer 2 traceroute to identify the path that a frame takes from source to destination				
SFP Diagnostics and Monitoring	Interface provided to the SFP's Digital Optical Monitoring facility to monitor operational or physical operating status of the SFP and link				
Power Supply Monitoring	Provides the status of power supplies of the switch				
Alarm Processing	The switch can monitor global switch conditions as well as individual ports. These alarms can be configured to send messages to ;				
	an internal log file				
	external Syslog server				
	 SNMP trap server An external alarm device such as a bell, light or other signaling device via the switch's built-in dry contact alarm relay 				
	Global Status Monitoring Alarms				
	Dual power supply alarm				
	Port Status Monitoring Alarms				
	 Link Fault Alarm (IE loss of signal) Port not forwarding alarm Port not operating alarm (failure upon start up tests) FCS Bit error rate alarm 				

Alarm Relay

When enabled, energizes the built-alarm relay triggering an external alarm circuit such as a bell, light or other signaling device according to alarm conditions set

Management and Standards

IEEE

IEEE 802.3 for 10Base-T

Standards

IEEE 802.3u for 100BaseT(X) and 100BaseX

IEEE 802.3ab for 1000Base-T IEEE 802.3z for 1000BaseX IEEE 802.3x for Flow Control

IEEE 802.1D-2004 for Spanning Tree Protocol

IEEE 802.1w for Rapid STP IEEE 802.1Q for VLAN Tagging IEEE 802.1p for Class of Service

IEEE 802.3ad for Port Trunk with LACP

IEEE 802.1AB LLDP

SNMP MIB

IEEE8021-PAE-MIB

Objects

NTPv4-MIB

IEEE8021-SPANNING-TREE-MIB

SYSAPPL-MIB LLDP-EXT-MED-MIB SNMP-COMMUNITY-MIB LLDP-EXT-MED-MIB IGMP-STD-MIB

IEEE8021-MSTP-MIB

Q-BRIDGE-MIB

LLDP-EXT-DOT3-MIB

IF-MIB RSTP-MIB

DIFFSERV-DSCP-TC LLDP-EXT-DOT1-MIB IEEE8021-TC-MIB

LLDP-MIB
RMON2-MIB
ENTITY-MIB
P-BRIDGE-MIB
PERLE-LOGIN-MIB
PERLE-ALERT-MIB
PERLE-IP-SSH-MIB

PERLE-IP-PROTOCOLS-MIB

PERLE-USER-MIB

PERLE-SMI

PERLE-MAC-NOTIFICATION-MIB

PERLE-SYSINFO-MIB
PERLE-LINKSTANDBY-MIB

PERLE-AAA-MIB
perle-AAA.MIB
PERLE-IPV6-MIB
PERLE-LOGGING-MIB
PERLE-VLAN-MIB

PERLE-IF-MIB

PERLE-ENTITY-VENDORTYPE-OID-MIB

PERLE-ERR-DISABLE-MIB

PERLE-SWITCH-PLATFORM-MIB

PERLE-ENVMON-MIB PERLE-TIME-MIB

PERLE-PTP-MIB

PERLE-P-RING-MIB

PERLE-SNMP-MIB

PERLE-FILE-TRANSFER-MIB

PERLE-SWITCH-GLOBAL-MIB

PERLE-BOOT-MIB

PERLE-PRODUCTS-MIB

PERLE-BANDWIDTH-CONTROL-MIB

PERLE-IP-TELNET-MIB

PERLE-GVRP-MIB

PERLE-PORT-SECURITY-MIB

PERLE-DHCP-SERVER-MIB

PERLE-GARP-MIB

PERLE-ARCHIVE-MIB

PERLE-NTP-MIB

PERLE-SSL-MIB

PERLE-IGMP-MIB

PERLE-ACL-MIB

PERLE-POE-MIB

PERLE-RELOAD-MIB

PERLE-ENTITY-ALARM-MIB

PERLE-IPV6-NEIGHBOR-MIB

PERLE-DOT1X-AUTH-MIB

PERLE-TC

PERLE-DHCP-CLIENT-MIB

PERLE-LINE-MIB

PERLE-ARP-MIB

PERLE-GMRP-MIB

PERLE-MLD-MIB

PERLE-IP-HTTP-MIB

PERLE-PORT-MONITOR-MIB

PERLE-SpTreeExtensions-MIB

PERLE-IP-MIB

Hardware Features & Technical Specifications: IDS-409-SFP Industrial Managed DIN Rail Switch

Power

Dual Power Input	Both inputs draw power simultaneously. If one power source fails, the other live source can, acting as a backup, supply enough power to meet the operational needs of the switch.
	12/24/48 VDC Nominal. (9.6 to 60 VDC)
	24 VAC Nominal (18 to 30 VAC)
Power Connector	4-Pin Removable Terminal Block.
	Grounding screw on metal chassis
Maximum Current Consumption @24 vDC	1 SFP = 0.66 amps 2 SFP = 0.58 amps 3 SFP = 0.61 amps 5 SFP = 0.61 amps

Maximum Power Consumption @24 vDC	1 SFP = 15.8 watts 2 SFP = 14 watts 3 SFP = 14.7 watts 5 SFP = 14.7 watts			
Overload Current Protection	Fused overload current protection			
Reverse polarity protection	The positive and negative inputs can be reversed providing safe and simple power connectivity.			
	Access Ports			
RJ45	4, 6, 7 or 8 shielded RJ45 ports for 10/100/1000Base-T up to 100 meters (328 ft) Auto-negotiation Auto-MDI/MDIX-crossover for use with either crossover over straight-through cable types Ethernet isolation 1500 V			
RJ45 Serial Console port	RJ45 DTE Optional rolled and straight thru RJ45 cables and DB adapters are available			
Small Form Factor Pluggable (SFP) slot	1,2 or 3 SFP slots for SERDES 100/1000Base-X SFP modules supplied by Perle, Cisco or other manufacturers of MSA compliant SFPs SFPs supporting the SGMII protocol are also supported (example 1000Base-T)			
USB Serial Console port	MicroUSB Type B female port for serial console management. Used as an alternative port for out of band management connections			
Digital Inputs	Two Digital Inputs are provided that can be used for generation of alarms (SNMP trap, energizing of on-board Alarm Relay,etc)			
	Alarms			

- NC (Normally Closed) or NO (Normally Open) dry contact.
- 1A @ 24V

perties

Standards	IEEE 802.3 for 10Base-T	
	IEEE 802.3u for 100Base-TX and 100Base-FX	
	IEEE 802.3ab for 1000Base-T	
	EEE 802.3z for 1000BaseX	
	IEEE 802.3x for Flow Control	
Processing Type	Store and Forward	
		0.14.0

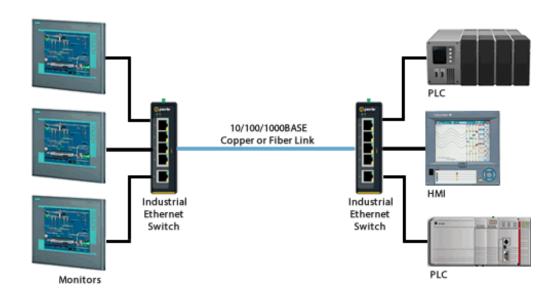
MAC Address Table Size	8K				
VLAN ID range	1 to 4000				
IGMP groups	1024				
Packet Buffer Memory	1 Mbit				
Jumbo Frame Size	10 KB				
	Indicators				
Power	This LED is turned on when the appropriate level of voltage is applied to one or both of the power inputs				
System	Indicates whether the switch O/S is operating normally				
RJ45 Ethernet	These integrated colored LEDs indicate link, activity and speed for each port.				
Fiber Link	Fiber link LED indicates Link and Data Activity				
Alarm	The alarm LED (Red) will be turned on under alarm conditions				
P-Ring Master LED	Status of the P-Ring Master				
Backup Network Coupling	Indicates whether or not the "Backup Network Coupling" feature is enabled (Redundant links connecting two P-Ring networks)				
	External Configuration DIP Switches				
S2	When enabled, designates this switch as the Ring Master				
S1	Activate Backup Coupling between 2 ring networks				
	Environmental Specifications				
MTBF	Calculation model based on MIL-HDBK-217-FN2 @ 30 °C				
Operating Temperature	Standard temperature models (Std): -10° C to 60° C (14° F to 140° F).				
Ranges	XT Industrial extended temperature models (Ind) : -40° C to 75° C (-40 F to 167° F)				
Storage Temperature Range	Minimum range of -25° C to 70° C (-13° F to 158° F)40 C to 85 C (-40 F to 185 F) for industrial extended temperature models				
Operating Humidity Range	5% to 90% non-condensing				

Storage Humidity Range	5% to 95% non-condensing				
Maximum Heat Output	1 SFP = 53.9 Btu/hr 2 SFP = 47.8 Btu/hr 3 SFP = 50.2 Btu/hr 5 SFP = 50.2 Btu/hr				
Operating Altitude	Up to 3,048 meters (10,000 feet)				
Chassis	Metal with an IP20 ingress protection rating				
Din Rail Mountable	DIN Rail attachment included. Mounts to standard 35 mm DIN rail in accordance with D EN 60175.				
	Removable to accommodate optional Panel/Wall mount kit				
	Product Weight and Dimensions				
Weight	1.5 kg				
Dimensions	75 x 130 x 121mm				
	Packaging				
Shipping Weight	2.0 kg				
Shipping Dimensions	170 x 260 x 70 mm				
	Standards and Certifications				
Safety	UL 60950-1				
	IEC 60950-1:2005+A1:2009 and				
	EN 60950-1:2006+A11:2009+A1:2010+A12:2011				
	CE Mark				
	UL 61010-1 and UL 61010-2-201 (Standard for Safety for Programmable Controllers)				
Emissions	FCC 47 Part 15 Class A				
	CISPR 22:2008/EN55022:2010 (Class A)				
	CISPR 24:2010/EN 55024:2010				

EMC and Immunity	• CISPR 24:2010/EN 55024:2010			
	 IEC/EN 61000-4-2 (ESD): Contact discharge +/- 4kv, Air discharge +/- 8kv 			
	 IEC/EN 61000-4-3 (RS): 80mhz to 1Ghz; 10v/m, 1.4Gkz to 2.0ghz; 5 v/m, 2.0ghz to 2.7 ghz; 5 v/m 			
	 IEC/EN 61000-4-4 (EFT): DC power line +/- 2kv, data line +/- 1kv 			
	 IEC/EN 61000-4-5 (Surge): DC power line, Line/Line +/- 1kv, Line/Earth +/- 2kv, data line /earth +/- 2kv 			
	 IEC/EN 61000-4-6 (CS) :150khz-80Mhz 10vrms 			
	 IEC/EN 61000-4-8 (Magnetic Field) :30 A/M 			
	IEC/EN 61000-6-2 (General Immunity in Industrial Environments)			
Industrial Safety	UL 61010-1 and UL 61010-2-201 (Standard for Safety for Programmable Controllers). Formerly known as UL508 (Safety standard for Industrial Control Equipment)			
Hazardous	ANSI/ISA 12.12.01, Class 1 Division 2 Groups A-D (formerly known as UL 1604)*			
Locations (Hazloc)	ATEX Class 1 Zone 2 *			
Environmental	Reach, RoHS and WEEE Compliant			
Other	ECCN: 5A991			
	HTSUS Number: 8517.62.0050			
	5 year Warranty			
Contents Shipped	 Industrial Ethernet Switch with DIN Rail attachment Terminal block Installation guide 			
	Installation guide			
pending				

IDS-409-SFP Industrial Managed DIN Rail Switch


11/13



Single Mode / Single Strand (WDM) Fiber

Connecting devices over a single fiber strand (also referred to as "Bi-Directional" BiDi or Simplex)

To reduce costs, or where there are limits on available fiber, Wavelength-Division Multiplexing (WDM) technology may be utilized. WDM uses separate transmit and receive frequencies to communicate on a single fiber strand. WDM technology relies on the fact that optical fibers can carry many wavelengths of light simultaneously without interaction between each wavelength. Thus, a single fiber can carry many separate wavelength signals or channels simultaneously. WDM systems are divided into different wavelength patterns, conventional/coarse (CWDM) and dense (DWDM).



When Single Strand fiber is used, you will need an "Up" side and a "Down" side when interconnecting fiber devices.

Perle offers a wide variety of Single Fiber ("Up/Down") Ethernet Switches and Media Converters for use with single strand of fiber.

Model	Temp	RJ45 ports 10/100/1000Base-T	SFP Slots (empty) 100Base-X 1000Base-X
IDS-409-1SFP	Std	8	1
IDS-409-1SFP-XT	Ind	8	1
IDS-409-2SFP	Std	7	2
IDS-409-2SFP-XT	Ind	7	2
IDS-409-3SFP	Std	6	3
IDS-409-3SFP-XT	Ind	6	3
IDS-409-5SFP	Std	4	5
IDS-409-5SFP-XT	Ind	4	5

Industrial Ethernet Switch Accessories

Panel Mount kit PM3	Brackets for attaching 30 to 75 mm wide Perle IDS industrial switches inside a control panel or to a wall for wall.
Rack Mount Kit RM4U	Bracket for mounting Perle DIN Rail switches in a standard 19" rack. Occupies "4U" of vertical rack space. 275 mm (10 inches) deep
DIN Rail 24V Power Supply	IDPS-24-40-XT - DIN-Rail 24 VDC, 40Watt power supply with universal 85 to 264 VAC or 120-370 VDC input, -20 to 70°C extended operating temperature. Power Supply Specifications.
DBA0020C	RJ-45F to DB-9F crossover (DTE) adapter for Perle serial console ports with Sun/Cisco pinout. #1100300-10