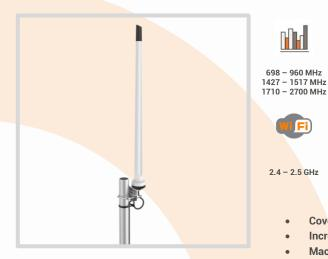


ANTENNAS | OMNI-121 SERIES

OMNI-DIRECTIONAL, WIDEBAND LTE ANTENNA

698 - 2700 MHz, 6 dBi







6 dBi



Increase

X Mb/s



Omni-

Directional



4G LTE





Machine to



Machine



APPLICATION AREA





IP 65

-40°C to +80°C Fire Resistant



- Increased connectivity stability
- Machine-to-machine (M2M) capabilities
- Consistent high gain over a very wide frequency range
- Popular choice with installers because of its versatile base station
- Vandal and water-resistant enclosure (IP 65)

Product Overview

This medium gain omni-directional antenna covers the GSM 900, GSM 1800 / UMTS and LTE frequency bands. It is a light-weight antenna that is easy to install. This is a cost- effective omni-directional solution as it comes with a 5m cable. The antenna is a popular choice with installers because of its versatile base station capabilities. It is also ideal for machine to machine (M2M) applications that are communicating through GSM network (GPRS/ EDGE/ 3G/ HSPA/ LTE).

1

Features

- Medium gain omni-directional antenna
- Wall and pole mountable
- Base station agile
- Lightweight
- Covers most international GSM and LTE bands

Application Areas

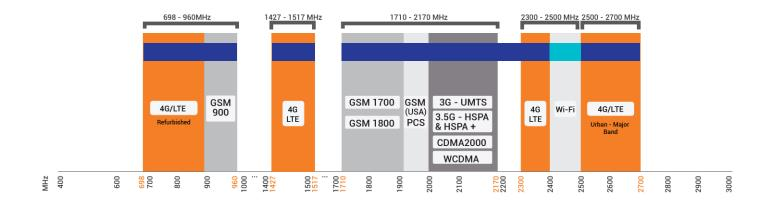
- Enables rural and remote wireless service provision.
- M2M communications (ATMs, financial data processing, telemetry, etc.).
- Extending wireless data to weak signal areas (can extend connectivity range by factor of 3 or more).
- Poor data signal reception (indoor or outdoor).
- Slow data transmission connection.
- Unstable connection.
- Increase system transmission reliability.





Frequency Bands

The OMNI-121 is an omni-directional antenna that works from 698 - 960 MHz 1427 - 1517 MHz and 1710 - 2700 MHz



Indicates the LTE bands on which OMNI-121 works



Indicates the WI-FI bands on which OMNI-121 works

Antenna Derivatives

Product Order Code (SKU)	A-OMNI-0121-V3	A-OMNI-0121-01-V3	A-OMNI-0121-03-V3
Ports	1	1	1
SISO/MIMO	SISO	SISO	SISO
Coax Cable Type	HDF 195	HDF 195	HDF 195
Coax Cable Length	8m	5m	5m
Connector Type	SMA (M)	SMA (M)	FME (F)
Weight	0.57 kg	0.43 kg	0.375 kg
Packaged Weight	0.72 kg	0.60 kg	0.63 kg
EAN	6009693810709	6009710923887	6009710922507
Stock Status	Stock Item	Stock Item	Made to Order (Requires MOQ)

*The coax cable & connector are factory mounted to the antenna



Electrical Specifications

Frequency Bands: 698 – 960 MHz 1427 – 1517 MHz 1710 – 2700 MHz

Gain (Max):

1.8 dBi @ 698 - 960 MHz
0 dBi @ 1427 - 1517 MHz

6 dBi @ 1710 - 2700 MHz

VSWR: <2:1 across 90% of the bands

Feed Power Handling: 10 W

Input Impedance: 50 Ohm (nominal)

Polarisation: Linear Vertical

Coax Cable Loss: 0.385 dB/m @ 900 MHz 0.507 dB/m @ 1500 MHz 0.565 dB/m @ 1800 MHz

 $0.666~\text{dB/m} \stackrel{\text{\tiny{o}}}{\text{\tiny{o}}} 2400~\text{MHz}$ DC Short: Yes

Product Box Contents

Antenna: A-OMNI-0121-V3

Mounting Bracket: Pole up to 50mm diameter

Wall and pole mount stainless steel bracket

Mechanical Specifications

Product Dimensions: 553 mm x Ø50 mm

Packaged Dimensions: 595 mm x 130 mm x 65 mm

Radome Material: ABS (Halogen Free)

Radome Colour: Pantone – Cool Gray (1C)

RAL - 7047

End Cap Colour: Pantone - Black

RAL - Black

Mounting Type: Pole and Wall Mount

Environmental Specifications, Certification & Approvals

Wind Survival: ≤160 km/h

Temperature Range (Operating): -40°C to +80°C

Environmental Conditions: Outdoor/Indoor

Water Ingress Protection Ratio/Standard: IP 65

Salt Spray: MIL-STD 810G/ASTM B117

Operating Relative Humidity: Up to 98%

Storage Humidity: 5% to 95% - non-condensing

Storage Temperature: -40°C to +80°C

Enclosure Flammability Rating: UL 94-HB

Impact Resistance: IK 08

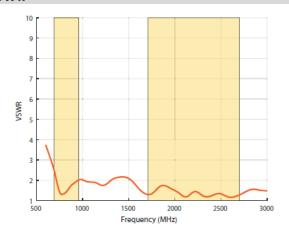
Product Safety & Complies with CE and RoHS standards Environmental:



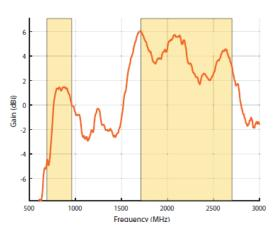
POYNTING

Antenna Performance Plots

VSWR



GAIN (EXCLUDING CABLE LOSS)



Voltage Standing Wave Ratio (VSWR)*

VSWR is a measure of how efficiently radio-frequency power is transmitted from a power source, through a transmission line, into a load. In an ideal system, 100% of the energy is transmitted which corresponds to a VSWR of 1:1.

The OMNI-121 delivers superior performance across all bands with a VSWR of <2:1 across 90% of the bands.

*VSWR measured with 8m low loss cable.

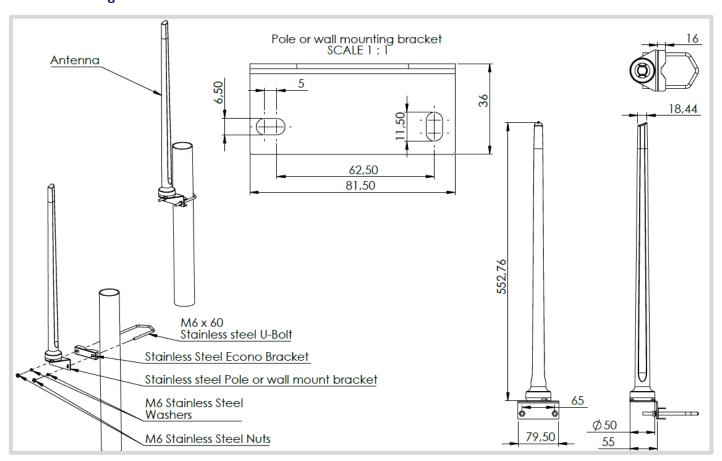
Gain⁺ in dBi

6 dBi is the peak gain across all bands from 698 - 2700 MHz

Gain @ 698 - 960 MHz: 1.8 dBi Gain @ 1427-1517 MHz 0 dBi Gain @ 1710 - 2700 MHz: 6 dBi

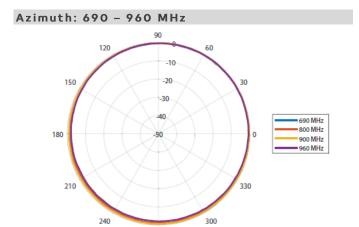
†Antenna gain measured with polarisation aligned standard antenna

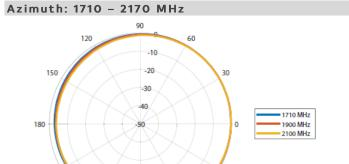
Technical Drawings





Radiation Patterns

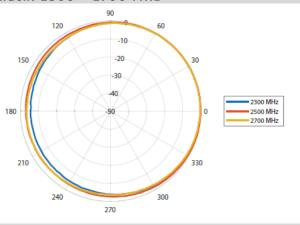


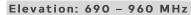


330

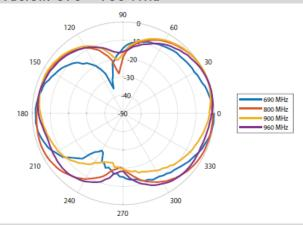
300

Azimuth: 2300 - 2700 MHz

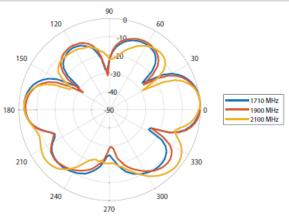




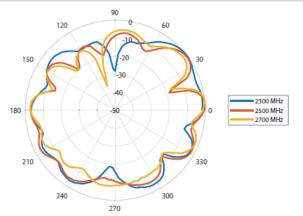
210



Elevation: 1710 - 2170 MHz

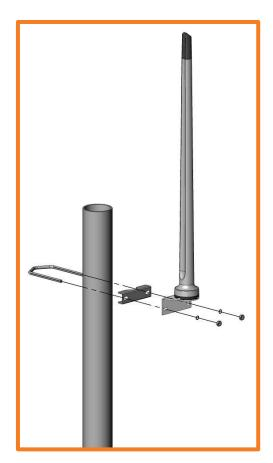


Elevation: 2300 - 2700 MHz





Mounting Options



Pole Mount

Wall/pole mounted bracket included



Wall Mount

Wall/pole mounted bracket included



Additional Accessories

Extension Cables: Up to 15m HDF 195 Various connectors available Installation poles and brackets available

See accessories technical specifications on www.poynting.tech

CONTACT POYNTING

Poynting Antennas (Pty) Ltd - Head Office

Unit 4, N1 Industrial Park, Landmarks Avenue, Samrand, 0157, South Africa Phone: +27 (0) 12 657 0050 E-mail: info@poynting.tech

International Email: sales-global@poynting.tech

Poynting Europe

Regus Business Center Neue Messe Riem Kronstadter Straße 4 81677 München Germany

Phone: +49 89 7453 9002

E-mail: sales-europe@poynting.tech

Poynting USA

1804 Owen Court, Suite 104, Mansfield, TX 76063 USA

Phone: +1 817 533-8130 E-mail: sales-us@poynting.tech