

ANTENNAS | PUCK-1 SERIES

SISO TRANSPORTATION & IOT/M2M ANTENNA

617 - 4200 MHz; LTE SISO, 8 dBi





M₂M

Machine to





Increase



Omni-



4G I TF





5G







APPLICATION

AREA













8 dBi



Chemical

IP69K

-40°C to

Internet of Things



- Wideband covers wide frequency band, incl. 3.5 GHz CBRS band
- Robust, vandal resistant and waterproof (IP69K)
- Ideal for transportation, marine and IoT/M2M use

LTE high performance multi frequency antenna

Ultra-versatile mounting options for easy installation

Product Overview

Poynting's new PUCK range offers a small profile antenna for use in the IoT/M2M, smart meter, smart utilities, transportation, marine and the agricultural/farming markets. The PUCK-1 is a SISO antenna, covering the 617 to 4200 MHz band, which includes the most popular international LTE bands. The PUCK exceeds the performance of many competitors due to the attention to design of this high-performance antenna. The radiation patterns of all radiating elements provide an excellent balance between omnidirectionality, pattern diversity and good radiation abilities at the desired elevation, which is often overlooked in such a small size antenna. Despite its small size, this antenna provides excellent performance especially at the higher frequency bands, where performance is critical for LTE throughput and connection stability.

Features

- Small & Low-profile (Ø100mm x 36mm (h))
- Careful mechanical design provides ruggedness, corrosion, water and dust resistance (IP69K)
- Fire Resistant
- **UV Stable Enclosure**
- 5G Ready includes the 3.2 GHz to 3.8 GHz CBRS Band
- Easy installation; multi-implementation options available:
 - Spigot Mount
 - Magnetic Mount
 - Adhesive Tape Mount
 - Bracket Mount

Application Areas

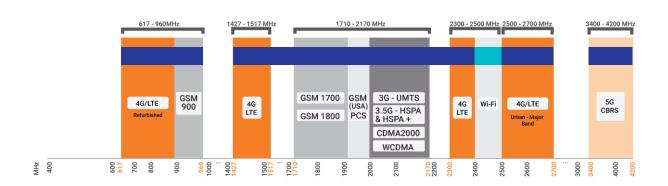
- Smart utilities: Smart Power, Gas & Water Metering
- Smart Buildings: Climate control, access control, security, irrigation
- Industrial factory automation, robotic machinery and other M2M systems
- Digital Signage
- Warehouses & Logistic systems
- Transport (Busses, Utility & Public Safety)
- Mining Vehicles & Machinery communications, telemetry and automation (M2M & IoT)
- Agricultural machinery
- Marine: small boats, yachts near to coastlines or inner waters





Frequency Bands

The PUCK-1 is an omni-directional antenna that works from 617 - 960 MHz | 1427 - 1517 MHz | 1710 - 2700 MHz | and | 3400 - 4200 MHz |



Indicates the LTE bands on which PUCK-1 works



Indicates the WI-FI bands on which PUCK-1 works

Antenna Derivatives

Product Order Code (SKU)	A-PUCK-0001-V1-01	A-PUCK-0001-V1-01-W
Radome Colour	Black	White
Radome Material	PC+ABS (Halogen free)	UV Stable ASA
Ports	1	1
SISO / MIMO	SISO	SISO
Coax Cable Type	RTK-031	RTK-031
Coax Cable Length	2m	2m
Connector Type	SMA (M)	SMA (M)
EAN	6009880915262	6009710920435
EU Homologation Number	E1*10R06/01*9551*00	E1*10R06/01*9551*00

*The coax cable & connector are factory mounted to the antenna



Electrical Specification

617 - 960 MHz Frequency Bands: 1427 - 1517 MHz 1710 - 2700 MHz

3400 - 4200 MHz

-1dBi @ 617-960 MHz Gain (Max): 2 dBi @ 1427-1527 MHz

7 dBi @ 1710-2700 MHz 8 dBi @ 3400-4200 MHz

VSWR: ≤2.5:1

Across 90% of the bands

Feed Power Handling: 10 W

50 Ohm (nominal) Input Impedance:

Polarisation: Linear Vertical

0.56 dB/m @ 900 MHz Coax Cable Loss: 0.71 dB/m @ 1500 MHz

0.785 dB/m @ 1800 MHz 0.91 dB/m @ 2400 MHz

1.2 dB/m @ 3000 MHz

DC short: Yes

Product Box Contents

Antenna: A-PUCK-0001-V1-01

Ø20 Threaded Spigots (Up to 60mm **Mounting Bracket:** clamping thickness), Adhesive

Surface Mounting & Magnetic Mount

Mechanical Specification

Product Dimensions Ø99.3 mm x 36 mm

Packaged Dimensions: 150 mm x 150mm x 120mm

Weight: 0.312kg

Packaged Weight: 0.443kg

Mounting Type: Ø20 Threaded Spigot, Pole, Wall,

Surface and Magnetic mount

Environmental Specifications, Certification & Approvals

Wind Survival: ≤220 km/h

Temperature Range (Operating): -40°C to +80°C

Environmental Conditions: Outdoor/Indoor

Water Ingress Protection Ratio/Standard: IP69K

MIL-STD 810G/ASTM B117 Salt Spray:

Operating Relative Humidity: Up to 98%

Storage Humidity: 5% to 95% - non-condensing

Storage Temperature: -40°C to +80°C

Enclosure Flammability Rating: UL 94-HB

Impact Resistance: IK 10

Complies with CE and RoHS standards **Product Safety &**

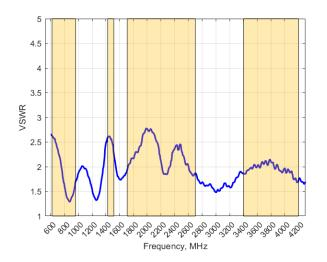
Environmental:





Antenna Performance Plots

VSWR



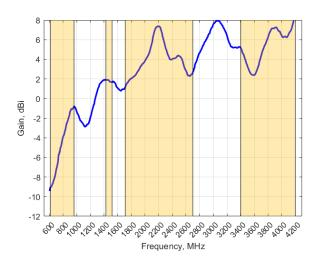
Voltage Standing Wave Ratio (VSWR)*

VSWR is a measure of how efficiently radio-frequency power is transmitted from a power source, through a transmission line, into a load. In an ideal system, 100% of the energy is transmitted which corresponds to a VSWR of 1:1.

The PUCK-1 delivers superior performance across all bands with a VSWR of ≤2.5:1 across 90% of the bands.

'Measured with 2m low loss cable, 650 x 650 mm ground plane, and unused ports terminated with 50Ω load.

GAIN (EXCLUDING CABLE LOSS)



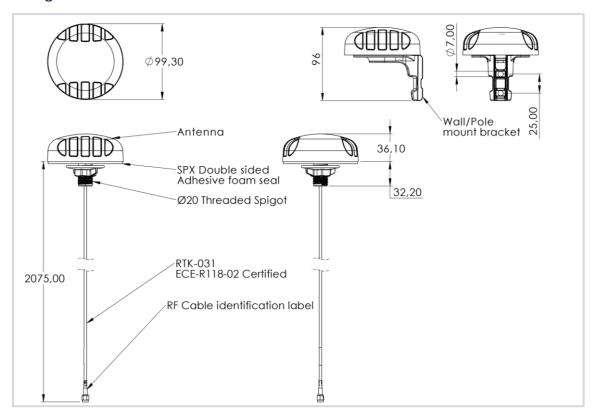
Gain⁺ in dBi

8 dBi is the peak gain across all bands from 617 - 4200 MHz

Gain @ 617 - 960 MHz:	-1 dBi
Gain @ 1427 - 1517 MHz:	2 dBi
Gain @ 1710 - 2700 MHz:	7 dBi
Gain @ 3400 - 4200 MHz	8 dBi

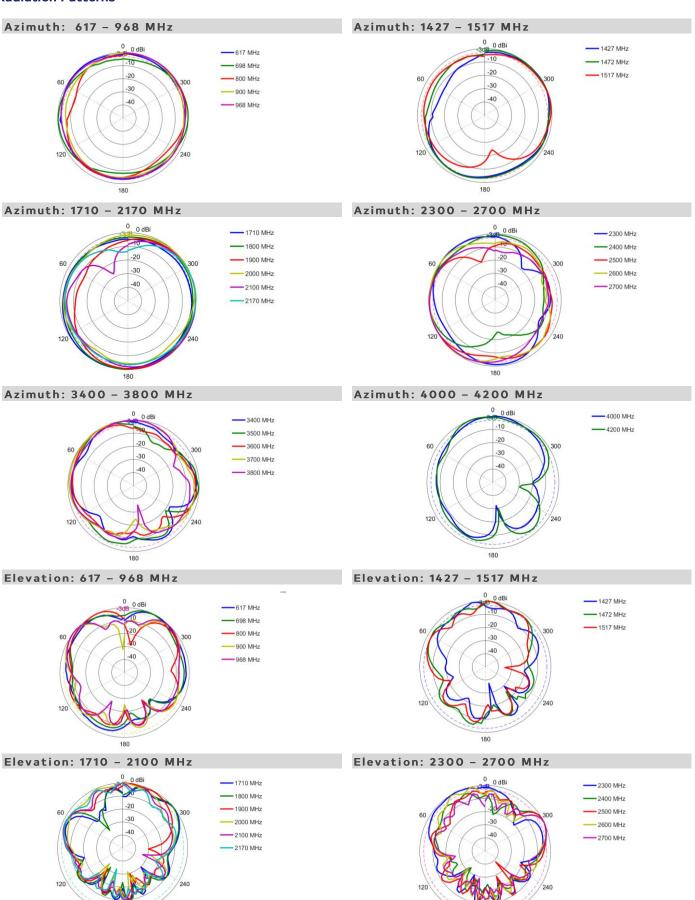
*Antenna gain measured with polarisation aligned standard antenna

Technical Drawings





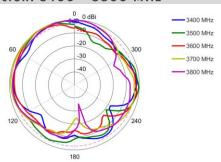
Radiation Patterns



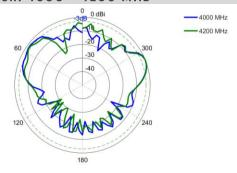
PUCK-1



Elevation: 3400 - 3800 MHz



Elevation: 4000 - 4200 MHz





Mounting Options

Many Mounting Possibilities - included as standard

Poynting's new PUCK antenna range provides easy installation with the multiple mounting options. This includes as standard:

- Spigot Mount two different lengths included (35mm & 75mm)
- Vertical Pole mount (inner & outer mounting for smaller and larger poles)
- Horizontal Pole Mount (e.g., marine rails)
- Magnetic Mount
- Surface Mount (Double Sided Tape)
- Wall Mount



Spigot Mount

Removable 35mm & 75mm threaded spigot (included)



Vertical Pole Mount

Pole/Wall Mounting bracket (included)



Magnetic Mount

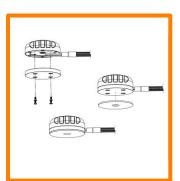
Magnetic Base (included)

For temporary and low mobility installations.



Horizontal Pole Mount

Pole/Wall Mounting bracket (included)



Surface Mount

Adhesive Surface Mounting (included) or can also be directly secured with longer M4 bolts (not included) to the female threaded inserts located in the antenna base



Wall Mount

Pole/Wall Mounting bracket (included)



Additional Accessories

See accessories technical specifications on www.poynting.tech

CONTACT POYNTING

Poynting Antennas (Pty) Ltd - Head Office

Unit 4, N1 Industrial Park, Landmarks Avenue, Samrand, 0157, South Africa **Phone:** +27 (0) 12 657 0050

E-mail: info@poynting.tech

International Email: sales-global@poynting.tech

Poynting Europe

Regus Business Center Neue Messe Riem Kronstadter Straße 4 81677 München Germany

Phone: +49 89 7453 9002 E-mail: sales-europe@poynting.tech

Poynting USA

1804 Owen Court, Suite 104, Mansfield, TX 76063 USA

Phone: +1 817 533-8130 E-mail: sales-us@poynting.tech