# XPOL-2-5G-US



**ANTENNAS | XPOL-2-5G-US SERIES** 

## X-POLARISED, HIGH GAIN, UNI-DIRECTIONAL LTE/5G ANTENNA

617 - 894 MHz & 1710 - 3800 MHz, 11.8 dBi; 2x2 MIMO (US Specific)







11.8 dBi

















Rural/Farm

APPLICATION AREAS





X Mb/s



**Uni-Directional** 





-40°C to +80°C Fire Resistant



**CBRS Band** 

2x2 MIMO

IP 65



- Exceptional high gain performance over the main 4G/5G bands
- Includes the 617 to 894 MHz frequency band for US applications
- Wideband 2x2 MIMO 4G/5G antenna
- Backwards compatible 2G/3G/4G/LTE antenna (5G Ready)
- Two cross polarised antennas in one enclosure for optimal LTE performance
- IP65 weather/dust and vandal resistant enclosure

#### **Product Overview**

The XPOL-2-5G-US is Poynting's third generation "V3" of this very popular Cross Polarised (XPOL), cellular band, 2X2 MIMO antenna. The antenna enclosure effectively looks the same as the second generation "V2" but has been completely redesigned on the inside. We have used advanced metamaterial technology, making use of Artificial Magnetic Conductors (AMC) and new registered/patent pending radiator configuration, which is proving to yield exceptional improvements in bandwidth and gain. Radiation patterns of this antenna are exceptionally well controlled, further adding to the performance of the antenna.

The XPOL-2-5G-US antenna includes the 617 to 894 MHz band and the newer 3400 - 3800 MHz bands, which were not previously covered by our V2 and is suitable for 2G, 3G, 4G & 5G. This antenna performs exceptionally well in the following frequency bands: 617 - 894 MHz, 1710 - 2170 MHz, 2300 2700 MHz & 3400 - 3800 MHz. In addition to the new bands, the gain in the 1700 MHz and 2.7 GHz is around 3 dB higher than the "V2" over the same frequency bands! Our "V2" antenna already outperformed most competitors over these bands, so this substantial improvement in gain shows the benefits of the new advanced materials and novel radiator design.

So, if it was a car, we installed an entirely new technology engine producing twice the power under the bonnet – it may look the same, but just wait until you turn the ignition on!

#### **Features**

- 2-3dB higher gain over all the bands compared to "V2"
- Includes 617 to 894 MHz for US applications
- New 3400 to 3800 MHz, 5G band with 11dBi gain
- Consistent broadband performance
- X-Polarised 2X2 MIMO Antenna Wall or pole mountable
- Lightweight & Rugged
- Weatherproof & waterproof (IP65)
- High pattern consistency across bands for 4G/5G carrier aggregation

## **Application Areas**

- Outdoor antenna for Fixed Wireless Access (FWA)
- Consumer LTE/5G internet connectivity
- Industrial & Commercial LTE/5G deployments
- Urban and rural household reception enhancement
- Agricultural & Farming LTE/5G data distribution
- Power, Energy & Water telemetry access
- Oil & Gas communication systems
- Repeaters & coverage enhancement amplifiers

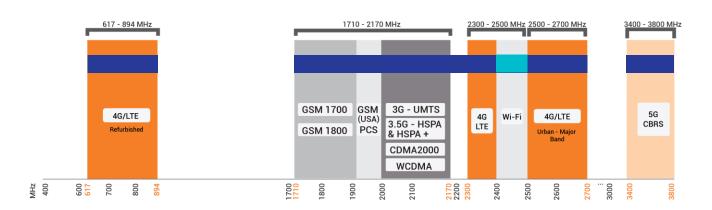
Municipal & Government systems





## **Frequency Bands**

The XPOL-2-5G-US is a directional antenna that works from 617 - 894 MHz 1710 - 2700 MHz and 3400 - 3800 MHz





Indicates the 5G/LTE bands on which XPOL-2-5G-US works



Indicates the WI-FI bands on which XPOL-2-5G-US works

#### **Antenna Derivatives**

Product Order Code (SKU)	A-XPOL-0002-V3-11	A-XPOL-0002-V3-12
Coax Cable Type	Twin HDF 195	N/A
Coax Cable Length	5m	N/A
Connector Type	SMA (M)	N-Type (F)
Product Weight	1.55 kg	1.43 kg
Packaged Weight	1.98 kg	1.86 kg
EAN	6009710921609	6009710920862

\*The coax cable & connector are factory mounted to the antenna



## **Electrical Specifications**

Frequency Bands: 617 - 894 MHz

1710 -2700 MHz

3400 - 3800 MHz

9.5 dBi @ 617 - 894 MHz Gain (Max):

9.8 dBi @ 1710 -2700 MHz

11.8 dBi @ 3400 - 3800 MHz

≤1.5.1 VSWR:

over 90% of the band

Feed Power Handling: 10 W

Input Impedance: 50 Ohm (nominal)

Polarisation: ±45°

Coax Cable Loss: 0.362 dB/m @ 900 MHz

0.514 dB/m @ 1800 MHz

0.533 dB/m @ 2400 MHz 0.603 dB/m @ 3000 MHz

DC Short: Path to ground

#### **Product Box Contents**

A-XPOL-0002-V3 Antenna:

**Mounting Bracket:** Z-shaped mounting bracket

## **Mechanical Specifications**

**Product Dimensions** 265 mm x 265 mm x 90 mm

**Packaged Dimensions:** 375 mm x 270 mm x 100 mm

UV Stable ASA **Radome Material:** 

**Radome Colour: Brilliant White** 

Pantone P 179-1 C

**Mounting Type:** Wall and Pole mount

## **Environmental Specifications, Certification & Approvals**

Wind Survival: Antenna wind survival: ≤ 250 km/h

Included Z-Bracket wind survival: ≤160km/h

Optional bracket BRKT-030\* is required for wind speeds of ≤250 km/h

-40°C to +80°C **Temperature Range (Operating):** 

**Environmental Conditions:** Outdoor/Indoor

Water ingress protection ratio/standard: IP 65

Salt Spray: MIL-STD 810G/ASTM B117

**Operating Relative Humidity:** Up to 98%

Storage Humidity: 5% to 95% - non-condensing

-40°C to +80°C **Storage Temperature:** 

**Enclosure Flammability Rating: UL 94-HB** 

IK 08 Impact resistance:

Complies with CE and RoHS standards **Product Safety & Environmental:** 

BRKT-030 is an optional accessory, which is required for high wind areas of up to 250km/h. The BRKT-030 requires 4 x M6 x 20mm bolts for installation, not included

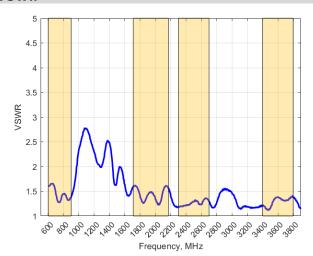






#### **Antenna Performance Plots**

#### **VSWR**



## Voltage Standing Wave Ratio (VSWR)\*

VSWR is a measure of how efficiently radio-frequency power is transmitted from a power source, through a transmission line, into a load. In an ideal system, 100% of the energy is transmitted which corresponds to a VSWR of 1:1.

The XPOL-2-5G-US delivers superior performance across all bands with a VSWR of  $\leq$ 1.5:1 over 90% of the band.

\*VSWR measured with a 5m low loss cable.

#### GAIN (EXCLUDING CABLE LOSS)



#### Gain⁺ in dBi

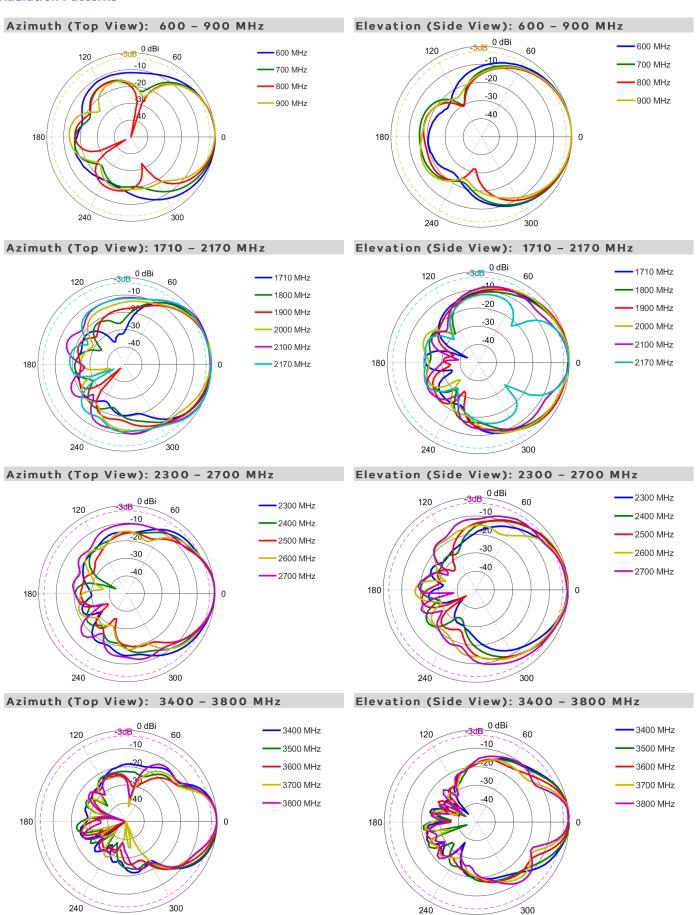
11.8 dBi is the peak gain across all bands from 617 - 3800 MHz

Gain @ 617 – 894 MHz: 9.5 dBi Gain @ 1710 – 2700 MHz: 9.8 dBi Gain @ 3400 – 3800 MHz: 11.8 dBi

<sup>+</sup>Antenna gain measured with polarisation aligned standard antenna

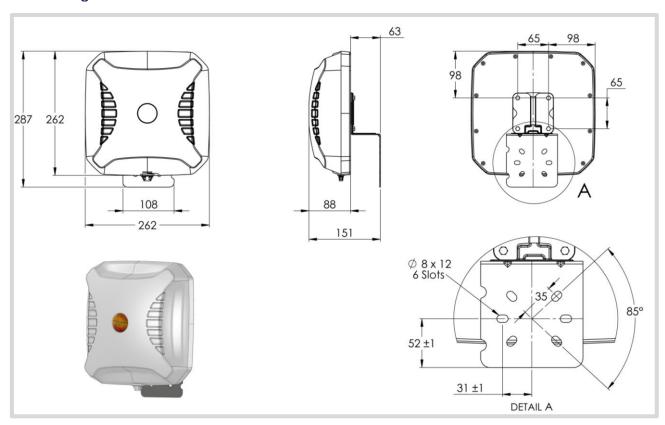


#### **Radiation Patterns**



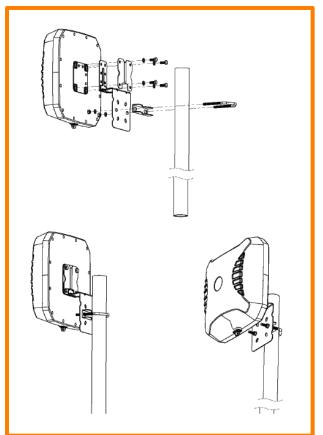


## **Technical Drawings**



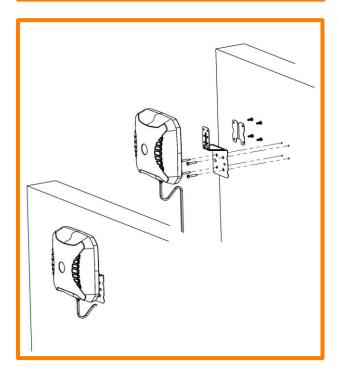


## **Mounting Options**



#### **Pole Mount**

Pole/Wall mounting bracket (included)



#### **Wall Mount**

Pole/Wall mounting bracket (included)



#### **Additional Accessories**

Extension Cables: Up to 10m HDF 195 Various connectors available Installation poles and brackets available

See accessories technical specifications on www.poynting.tech

#### **CONTACT POYNTING**

#### Poynting Antennas (Pty) Ltd - Head Office

Unit 4, N1 Industrial Park, Landmarks Avenue, Samrand, 0157, South Africa **Phone:** +27 (0) 12 657 0050 **E-mail:** info@poynting.tech

International Email: sales-global@poynting.tech

#### **Poynting Europe**

Regus Business Center Neue Messe Riem Kronstadter Straße 4 81677 München Germany

Phone: +49 89 7453 9002

E-mail: sales-europe@poynting.tech

#### **Poynting USA**

1804 Owen Court, Suite 104, Mansfield, TX 76063 USA

Phone: +1 817 533-8130 E-mail: sales-us@poynting.tech